









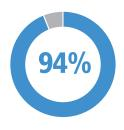
HELPING CHILDREN DREAM AGAIN

THE CHILDREN'S CENTER: IMPACT WE MADE DURING FY 2019-2020 OUR WINS



399 Families Achieved their Written Goals*

*Reaching the goals that they set



Of Children that Successfully Completed Treatment had No Severe Impairments Reported after Receiving Services



50 Children Found a Forever Home



81% of Children in Crisis were Diverted from a Psychiatric Hospital

WHEN ASKED: Based on your experience at The Children's Center, how likely are you to recommend TCC to someone who needs our services?



85% High School Graduation Rate for Youth in Semi-Independent Living



27 Staff Trained on Behavioral Health Equity



"Are loyal enthusiasts who will keep buying and refer others, fueling growth."



3878 Unique Clients Received a Behavioral Health Service from TCC



LIT# 1020-RU1101-02226





HELPING CHILDREN DREAM AGAIN

CHILDREN & FAMILIES SERVED FY 2019-2020

CHILDREN & PAINILLES SERVED 11 2019-2020

RACE/ETHNICITY

BLACK/AFRICAN-AMERICAN: 81.58%

OTHER: 7.83%

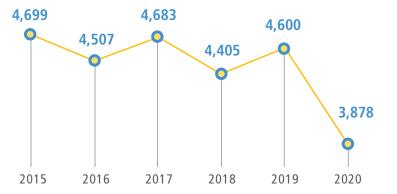
WHITE/CAUCASIAN: 6.51%

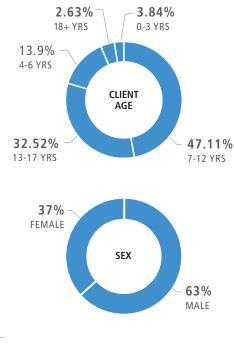
UNKNOWN: 3.4%

ASIAN: 0.44%

AMERICAN-INDIAN (NON-ALASKAN): 0.19%

CLIENT COUNT-BEHAVIORAL HEALTH – I/DD & SED (UNDUPLICATED)





FY 2019-2020 CLIENTS SERVED BY PROGRAM

